Category 1 | Interconnecting Panels and Freestanding Systems

DIVIDENDS HORIZON®

Office Design for the Dynamic Workplace

Dividends Horizon has the versatility to provide thoughtful primary workspaces for focus work and concentration, inspiring Activity Spaces to encourage teamwork and collaboration, and distinctive private office and conference spaces to support organizational structure and large teams. A consistent aesthetic and a robust set of common components and finish options support the wide range of demands of a dynamic and evolving office design. Rapidly changing technology, the competitive economy and a diverse workforce are driving organizations to reimagine their workplace to compete for talent, increase speed to market and engage their people. Dividends Horizon helps organizations accomplish these goals, balancing concentration and collaboration; structure and innovation; cost containment and attract and retain.

KEY BENEFITS

A Robust and Versatile Workstation Solution

Dividends Horizon provides both strength and versatility in all workplace applications. Well-chosen horizons, diverse floor plans and the right combination of modular and freestanding furniture offer clients and designers the freedom to make the most of their workplace.

Architectural Delineation of Space

Dividends Horizon delivers the right balance of concentration and collaboration. Panels provide a sense of privacy, refuge and organization in primary workspaces, while open weave screens and glass elements delineate space between primary and Activity Spaces without blocking light.



Category 1 | Interconnecting Panels and Freestanding Systems

Cost Efficiency and Reduced Cost of Ownership

As organizations anticipate and address changes in the workplace, cost is a primary consideration. Dividends Horizon is an open plan system designed to evolve, delivering exceptional initial value and continued efficiency to minimize the total cost of ownership.





Category 1 | Interconnecting Panels and Freestanding Systems

ANCHOR™

A total solution for storage in the workplace, Anchor™ creates space to store personal and professional belongings securely, as well as to house group materials.

CALIBRE AND SERIES 2

In today's office landscape, change is constant and available workspace is slowly disappearing. Knoll filing and storage products - featuring Calibre® and Series 2 lateral files, mobile pedestals and architectural towers in a vast array of sizes, configurations and colors – maximize your organizational options without compromising valuable workspace.





Anchor Storage

Category 2 | Freestanding Height Adjustable Work Surfaces

TONE™

Setting the Tone[™] for a Healthy Workplace

Tone Height-Adjustable Tables offer personalized solutions for the workspaces, providing the ultimate in user comfort and adjustability. By accommodating a diversity of work modes, Tone supports a healthier and more productive work environment.

Tone Height-Adjustable Tables enable users to shape their space to support the work at hand. Recent studies suggest that moving throughout the day can have a positive impact on health and well-being. Knoll height-adjustable tables help to create a highly adaptable workspace, reducing discomfort by allowing users the freedom to sit or stand throughout the day.



K.[™] BENCH

A Straightforward Height-Adjustable Benching System.

k. bench is a height-adjustable benching system, that offers choice and brings exceptional value to the workplace.

k. bench delivers a clean, compact workstation solution with intuitive adjustments. Slim upholstered, laminate or veneer screens offer variable or fixed visual privacy. k. bench modular power system and cable management accessories keep cables out of sight and out of mind.



Advanced Ergonomic Performance

Tone enables users to shift from seated to standing height throughout the day, enhancing wellness and preventing injuries. As part of the Knoll ergonomic toolkit, Tone easily accommodates ergonomic KnollExtra accessories, including monitor arms, keyboard supports and desktop lights, improving physical health while promoting collaboration.

2 Flexible Planning

With a neutral aesthetic, a slim foot and a range of finish options, Tone integrates seamlessly with Knoll open plan, private office and Activity Spaces furniture. Plan Tone with Knoll systems, Technology Wall or as a stand-alone desk and incorporate accessories including privacy screens, modesty panels, power and data modules and cable management to customize any spaces.

3 Comprehensive Scope

Tone Height-Adjustable tables are available with 7 base types, including Extended Electric, Electric, Pneumatic, Extended Hand crank, Hand crank, Pin-Set and Fixed, in a range of shapes and sizes to meet a variety of planning needs.

Category 3 | Filing and Storage Cabinets (Metal and Laminate)

KNOLL FILING AND STORAGE PRODUCTS – including lateral files, pedestals, towers, credenzas and bookshelves – maximize your organizational options without compromising valuable workspace. All of our storage portfolios are designed to blend with Knoll systems, tables and technology walls.

Filing and Storage: Maximum 54" High Personal Storage Towers: Either 54" or 66" High









Category 4 | Wood Veneer Freestanding Products

PROGRAMMATIC PLANNING FOR THE WHOLE OFFICE

Borrowing from the functionalist vision of the modernist masters, Reff Profiles[™] delivers a progressive and efficient architectural presence for private offices, administrative areas and open plan environments. Building on a long history, Reff Profiles continues its tradition of wood excellence and design flexibility - an important criterion for planning the future workplace.





Tone Height Adjustable Table | Reff Private Office



Reff Profiles | Freestanding



Category 5 | Ancillary Items

KNOLL EXTRA

Ensuring well-being through a holistic approach to workplace design

At Knoll, our commitment to thoughtful design and quantitative research, coupled with leading edge technology, has resulted in a portfolio of ergonomic products, including task seating, adjustable work tables, technology support and lighting that helps ensure the well-being of your team. These ergonomic products form the building blocks of a workplace that facilitates productivity and comfort.





Reff | Desktop Power Module





Knoll Extra | CPU Sling






KNOLL SUPPLY ARRANGEMENTS WITH THE GOVERNMENT OF CANADA

Meeting and Training Room Tables



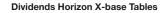


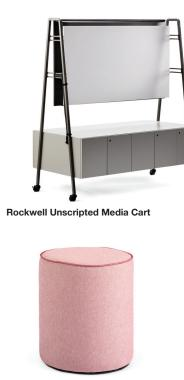


Collaborative Tables, Soft Seating and Screens










Rockwell Unscripted Upholstered Seat



Soft Seating and Screens







eater Muut

Kitchenette Chairs, Open Area Workspace









GCworkplace Typicals

MA

10

-

POLICE PROPERTY

Workstation - Primary | Individual | Open

DESCRIPTION

Mid to long-term workspace with proximity and access to others. Supports individual focus activities such as reading, writing, researching.

PLANNING TIPS

- Primarily located in proximity to perimeter windows;
- At least one work surface per workstation to be height adjustable;
- Any surface with monitor(s) to be 30" deep to allow for use of monitor arm(s);
- Panels should not exceed 54" high; can be lower based on zone and activity being performed;
- Include adjustable ergonomic task chair and task lighting;
- Provide power modules at surface;
- Optional open storage can be included for bags or purses.

IT PROFILE

- 1 or 2 monitors
- Port replicator
- Power and USB outlets for charging
- LAN drop where required.

ACCESSIBILITY TIPS

- 1100mm minimum clear aisle width
- 1700mm minimum turning diameter
- Power modules should be located below edge of worksurface

OCCUPANTS: 1

VISUAL PRIVACY: Low-Medium

ACOUSTIC PRIVACY: Low (STC N/A)

AVERAGE SIZE: 3.5m2

POSTURE: Formal



- 2
- Category 1A Interconnecting Panels
 GoCUID PAFRBHPB30
 [Line 15, 36H x 30W Panel with Power below worksurface]
 - Category 1A Interconnecting Panels GoCUID PAELBHxxxFA30 [Line 79, Fabric Tile for 36H Panel]
 - Category 1B Credenzas, Hutches, Overheads GoCUID 1bCHHLX20L48XBFOSKX [Line 548, 20x48 Partial Height Credenza, Laminate, Box-File/ Open]
 - Category 2 Height Adjustable Worksurfaces GoCUID 2WSSREXXL30L66BELXX [Line 42, 30x60 electric table with laminate worksurface]
 - Category 5 Ancillary GoCUID 5MOADUARMCLPMTXXXXX [Line 11, Dual Sapper XYZ Monitor Arm, Clamp Mount]
 - Category 5 Ancillary GoCUID 5PMOWKSMTACUSBXXXXX [Line 20, Reff Clamp-On Outlet, 2 Power/ 1 Dual USB]

Touchdown - Primary | Individual | Open

DESCRIPTION

Individual landing workspace for short-term work or when checking in between other work activities. Supports typical office activities such as correspondence, writing or reading.

PLANNING TIPS

- Locate in groupings in any zone, in proximity to perimeter windows when possible;
- Consider providing a grouping adjacent to main entrance, when possible, for visitors and quick access;
- Surfaces can be at desk height, counter height, or a combination of both;
- Include appropriate seating depending on surface type;
- Provide power modules at work surface (may be shared by multiple users).

IT PROFILE

• Power and USB outlets for charging

ACCESSIBILITY TIPS

- Provide at least one grouping or section of a grouping at desk height (minimum height 700mm)
- Power modules should be located below edge of worksurfaces

OCCUPANTS: 1

VISUAL PRIVACY: Low

ACOUSTIC PRIVACY: Low (STC N/A)

AVERAGE SIZE: 1.5m2 / seat

POSTURE: Formal or Casual





- Category 6 Collaborative Tables
 GoCUID 6CKIVAREGL42L96TYXX
 [Line 392, Antenna Big Table with Power | Counter Height]
- Category 6 Kitchenette Seating GoCUID 6KBSCHxxLP15XXXPONX [Line 52, Muuto Visu Bar Stools | Counter Height]

Focus Pod - Primary | Individual | Open

DESCRIPTION

For mid-term Individual focused work; a secluded workpoint that supports quiet concentration in an open work environment.

PLANNING TIPS

- Best suited for Quiet and Transitional zones;
- Semi-enclosed furniture solution;
- Can be planned on its own or in clusters;
- Provide adequate task lighting.

IT PROFILE

- Power & USB charging
- 1 Monitor (if furniture type supports)

ACCESSIBILITY TIPS

- Consider accessible surface heights where possible
- Include a variety of focus pods; some with wider access

OCCUPANTS: 1

VISUAL PRIVACY: Medium - High

ACOUSTIC PRIVACY: Medium (STC N/A)

AVERAGE SIZE: 4m2

POSTURE: Formal or Casual

Note: Various Sizes Available For Different Configuration



1 Category 6 Open Area Workspace GoCUID 60IWWSFSLXC1H47XYXX [Line 1, Muuto High back WORK]

Available in both left & right configurations Includes power

Focus Room - Primary | Individual | Enclosed

DESCRIPTION

For short, mid or long-term Individual focused work where a high level of privacy is required. Can also be used for private conversations.

PLANNING TIPS

- Ideally located in Quiet and Transitional zones;
- Enclosed room with demountable and/or drywall partitions;
- Consider sliding door to optimize space;
- Glazed partition on at least one wall to allow light penetration (privacy film to be applied in accordance with applicable codes and standards);
- Provide adequate task lighting and informal secondary seating.

IT PROFILE

- Power & USB charging
- LAN drop if applicable
- 1 or 2 monitors

ACCESSIBILITY TIPS

- Height-adjustability for seating and work surface
- Contrasting surround on sliding door with handle
- Preferred layout to avoid having back to door
- 1700 mm minimum turning diameter

OCCUPANTS: 1-2

VISUAL PRIVACY: Medium - High

ACOUSTIC PRIVACY: Medium (STC 35)

AVERAGE SIZE: 7.5m2

POSTURE: Formal or Casual





Category 2 Height Adjustable Worksurfaces GoCUID 2WSSREXXL30L66BELXX [Line 42, 30x60 electric table with laminate worksurface] Category 4 Veneer Credenzas & Hutches 2 GoCUID 4CZHHWV2072OSHBFDNK [Line 231, Reff Profiles Credenza] 3 Category 5 Ancillary GoCUID 5MOADUARMCLPMTXXXXX [Line 11, Dual Sapper XYZ Monitor Arm, Clamp Mount] 4 Category 5 Ancillary GoCUID 5PMOWKSMTACUSBXXXXX [Line 20, Reff Clamp-On Outlet, 2 Power/ 1 Dual USB] 6 Category 6 Soft Seating & Screens GoCUID 6SUCROXXLUX8XXXLXXX [Line 118, Rockwell Unscripted Upholstered Stool, Swivel Basel

Study - Primary | Individual | Enclosed

DESCRIPTION

A grouping of quiet individual workpoints in an enclosed room, supporting individual quiet work in a group setting.

PLANNING TIPS

- Locate in a Quiet Zone;
- Enclosed room with demountable and/ or drywall partitions and sliding door;
- Glazed partition on at least one wall to allow light penetration (privacy film to be applied in accordance with applicable codes and standards);
- Include a variety of different individual workpoints (work surfaces, soft seating, layout space, etc)
- A minimum of 10 seats is recommended

IT PROFILE

- Power & USB charging
- LAN drop if applicable
- No phone use

ACCESSIBILITY TIPS

- Clear aisle width 1100mm minimum
- 1700mm minimum turning diameter at ends of room
- Controls and outlets 400mm-1200mm vertical reach
- Power modules should be located below edge of work surfaces
- Contrasting surround on sliding door with handle
- Individual task lighting


OCCUPANTS: 10+

VISUAL PRIVACY: Low- Medium

ACOUSTIC PRIVACY: Medium (STC 45)

AVERAGE SIZE: 3m2 per occupant

POSTURE: Formal and/or Casual



- Category 2 Height Adjustable Worksurfaces GoCUID 2WSSREXXL30L66BELXX [Line 42, 30x60 electric table with laminate worksurface]
- Category 5 Ancillary GoCUID 5MOASGARMCLPMTXXXXX [Line 9, Sapper XYZ Monitor Arm, Clamp Mount]
- Category 5 Ancillary GoCUID 5PMOWKSMTACUSBXXXXX [Line 20, Reff Clamp-On Outlet, 2 Power/ 1 Dual USB]
- 4 Category 6 Collaborative Tables GoCUID 6CKIVAREGL42L96TYXX [Line 392, Antenna Big Table with Power | Counter Height]
- Category 6 Kitchenette Seating GoCUID 6KBSCHxxLP15XXXPONX [Line 52, Muuto Visu Bar Stools | Counter Height]
- Category 6 Collaborative Tables
 GoCUID 6CLTVAREXLW7<36ONXX
 [Line 482, Muuto Relate Laptop Table, Laminate]
- Category 6 Soft Seating and Screens GoCUID 6SBAINXXLUW1G19LMYY [Line 21, Rockwell Unscripted Highback Chair]

Reflection Point - Secondary | Individual

DESCRIPTION

A short-term refuge for quiet individual contemplation or relaxation

PLANNING TIPS

- Locate in a Quiet or Transitional Zone;
- Semi-enclosed, located in a secluded area, with visual privacy and access to exterior views when possible;
- Minimal technology workpoint.

IT PROFILE

• NA

ACCESSIBILITY TIPS

- Allow adequate free space next to provided seat to allow for wheelchair/ scooter access
- 1700mm turning diameter

OCCUPANTS: 1

VISUAL PRIVACY: Medium- High

ACOUSTIC PRIVACY: Medium- High (STC N/A)

AVERAGE SIZE: 5m2

POSTURE: Casual



- 1 Category 6 Soft Seating and Screens GoCUID 6SBATHXXBUW5G19LMYY [Line 93, Muuto Outline Highback Sofa]
- 2 Category 6 Soft Seating and Screens GoCUID 6SUOMRXXLUXXXXLNNN [Line113, Muuto Pouf, Medium]
- Category 6 Soft Seating and Screens GoCUID 6SUOLSXXLUXXXXLNNN [Line117, Muuto Pouf, Large]
- Category 6 Collaborative Tables
 GoCUID 6CLTVAREXLW7<36ONXX
 [Line 482, Muuto Relate Laptop Table, Laminate]

Chat Point - Collaborative | Open

DESCRIPTION

Area for brief impromptu conversations.

PLANNING TIPS

- Locate in an Interactive or Transitional Zone, typical near a path of travel, or near meeting rooms;
- Standing or seated workpoint;
- Minimal technology workpoint.

IT PROFILE

• Power and USB charging (optional)

ACCESSIBILITY TIPS

- Where standing height surface, consider providing area one side at a lower height (700mm) for seated posture
- Chairs on casters where appropriate

OCCUPANTS: 4

VISUAL PRIVACY: Low

ACOUSTIC PRIVACY: Low (STC N/A)

AVERAGE SIZE: 3m2

POSTURE: Formal or Casual



- Category 3 Filing & Storage GoCUID 3FLT3DXXPM30D18XXXK [Line 11, Calibre Lateral Files with NSA common Top]
- Category 6 Collaborative Tables GoCUID 6CCTVAROPL36XXXJNXX [Line 147, 36" Round x Base Table, Laminate]
- Category 6 Kitchenette Seating GoCUID 6KKCSAxxLY16XXXMIYX [Line 81, MultiGeneration Stacking Chairs]
- Category 6 Kitchenette Seating GoCUID 6KBSCHxxPY15XXXPONX [Line 48, MutliGeneration High Task Chairs]

Huddle - Collaborative | Open

DESCRIPTION

Informal short-mid length meeting area, open or semi-enclosed

PLANNING TIPS

- Locate in an Interactive or Transitional Zone;
- Semi-enclosed booth or furniture solutions;
- Can be used as division between zones.

IT PROFILE

- Power & USB charging
- 1 large monitor
- Wireless presentation tech

ACCESSIBILITY TIPS

- Table with overhang or pull-out shelf (700mm) at end of table to allow for additional participant
- Consider providing adjustable/ dimmable lighting


OCCUPANTS: 4

VISUAL PRIVACY: Low- Medium

ACOUSTIC PRIVACY: Low- Medium (STC N/A)

AVERAGE SIZE: 8m2

POSTURE: Formal or Casual



- 1 Cat 6 | Soft Seating & Screens GoCUID 6SBATHXXLUW5G19LMYY [Line 85, Rockwell Unscripted Highback]
- 2 Cat 6 | Collaborative Tables GoCUID 6CCTVAREPL24L42JNXX Line 98, Dividends Horizon Coffee Table

Teaming Area - Collaborative | Open

DESCRIPTION

Informal, open work area to accommodate team work, idea generation and presentations, A grouping of workpoints to encourage sharing and collaboration with various work tools.

PLANNING TIPS

- Locate in an Interactive or Transitional Zone;
- May include various work surfaces with display monitor(s) and/or interactive touchscreen;
- Include whiteboards or other writing surfaces, or other collaborative tools.

IT PROFILE

- Power & USB charging
- 1 large monitor
- Wireless presentation tech

ACCESSIBILITY TIPS

- 1700mm minimum turning diameter
- 1100mm minimum clear aisle width
- Provide mobile, height adjustable laptop tables
- Controls and outlets 400mm-1200mm vertical reach

OCCUPANTS: 4-12

VISUAL PRIVACY: Low- Medium


ACOUSTIC PRIVACY: Low- Medium (STC N/A)

AVERAGE SIZE: 15m2

POSTURE: Formal or Casual

Note: Various Sizes Available For Different Configuration

Seating SA | Side Chairs Knoll Remix Side Chair Stacking with casters



- 2 Cat 6 | Meeting Room Tables GoCUID 6MMTSMROPL48XXXWNNX [Line 4, Knoll Dividends Horizon X-base Tables]
- Cat 6 | Soft Seating & Screens GoCUID 6SUOLRXXLUXXXXLNNN [Line 114, Knoll k.lounge large round ottoman]
- Cat 6 | Soft Seating & Screens GoCUID 6SSOTWXXBUW4XXXQNNN [Line 108, Knoll k.lounge 3 seater bench]
- Cat 6 | Soft Seating & Screens
 GoCUID 6SUOLRXXLUXXXXLNNN
 [Line 115, Knoll k. lounge Upholstered Ottoman]
- 6 Cat 6 | Collaborative Tables GoCUID 6CCTVAROLW36XXXJNXX [Line 139, Muuto Around Large Coffee Table]
- Cat 6 | Soft Seating & Screens GoCUID 6SBAINXXLUW1G19LMYY [Line 21, Rockwell Unscripted Highback Chair]
- Cat 6 | Soft Seating & Screens GoCUID 6LMMDMWSXDW8XXXNNN [Line 134, Mobile Media Cart]

Lounge - Collaborative | Open

DESCRIPTION

Open area with furniture to accommodate dining and/or social interaction and informal work or gatherings.

PLANNING TIPS

- Locate in an Interactive or Transitional Zone; often adjacent to kitchenettes;
- Provide a variety of soft seating, small tables, and chairs.

IT PROFILE

- Power & USB charging
- 1 large monitor
- Wireless presentation tech

ACCESSIBILITY TIPS

- Chairs on casters where possible
- Variety of seating
- Variety of surface heights
- Knee space min. 685mm

OCCUPANTS: 10+

VISUAL PRIVACY: Low

ACOUSTIC PRIVACY: Low (STC N/A)

AVERAGE SIZE: 20m2

POSTURE: Casual

Note: Various Sizes Available For Different Configuration

Seating SA | Side Chairs Knoll Remix Side Chair Stacking with casters



- 2 Cat 6 | Meeting Room Tables GoCUID 6MMTSMROPL48XXXWNNX [Line 4, Knoll Dividends Horizon X-base Tables]
- Cat 6 | Soft Seating & Screens GoCUID 6SUOLRXXLUXXXXXLNNN [Line 114, Knoll k. lounge large round ottoman]
- Cat 6 | Soft Seating & Screens
 GoCUID 6SMOCBXXLU37G19LYNN
 [Line 127, Knoll k. lounge U bench 60 degree inside curve]
- 5 Cat 6 | Soft Seating & Screens GoCUID 6SBATWXXLUW3G19LLNN [Line, 52 Knoll k. lounge two-seater banquette]
- 6 Cat 6 | Soft Seating & Screens GoCUID 6SUOLRXXLUXXXXXLNNN [Line 115, Knoll k. lounge Upholstered Ottoman]
- Cat 6 | Soft Seating & Screens GoCUID 6CSTVAROPS18XXXJNXX [Line 333, Eero Saarinen Small Round Side Table
- Cat 6 | Collaborative Tables GoCUID 6CLTVAREXLW7<36ONXX [Line 482, Muuto Relate Laptop Table]

Work Room - Collaborative | Open

DESCRIPTION

Enclosed room for short-term or mid-term group work or meetings

PLANNING TIPS

- enclosed room with demountable and/or drywall partitions;
- Consider sliding door to optimize space;
- Work surface against a wall with a large screen display;
- Glazed partition on at least one wall to allow light penetration (privacy film to be applied in accordance with applicable codes and standards);
- Provide appropriate task and/or accent lighting

IT PROFILE

- Power & USB charging
- 1 large monitor
- Wireless presentation tech

ACCESSIBILITY TIPS

- Contrasting surround on sliding door with handle
- Controls and outlets 400mm-1200mm vertical reach
- 1700mm turning diameter inside room
- Illumination 200 lux

OCCUPANTS: 4-6

VISUAL PRIVACY: Medium-High

ACOUSTIC PRIVACY: Medium (STC 35)

AVERAGE SIZE: 15m2

POSTURE: Formal or Casual

Note: Various Sizes Available For Different Configuration





2 Seating SA | Rotary Task Chairs k. task

Project Room - Collaborative | Open

DESCRIPTION

Enclosed room for longer term project teams or groups to assemble, brainstorm and create.

PLANNING TIPS

- Primarily located in proximity to perimeter windows;
- Enclosed room with demountable and/or drywall partitions;
- Consider sliding door to optimize space;
- Work surface against a wall with a large screen display;
- Glazed partition on at least one wall to allow light penetration (privacy film to be applied in accordance with applicable codes and standards);
- Provide a variety of mobile furniture that can be easily adapted to various configurations;
- Provide writable walls and mobile whiteboards.

IT PROFILE

- Power & USB charging
- 1 large monitor
- Wireless presentation tech.

ACCESSIBILITY TIPS

- Height adjustable worksurfaces
- Mobile furniture on casters
- Controls and outlets 400mm-1200mm vertical reach


OCCUPANTS: 6

VISUAL PRIVACY: Medium-High

ACOUSTIC PRIVACY: Medium (STC 35)

AVERAGE SIZE: 20m2

POSTURE: Formal or Casual



- 1 Cat 6 | Collaborative Tables Various Sizes | Single & Dual Monitor Mounts Available Antenna Multi Media Tables
- 2 Seating SA | Rotary Task Chairs GoCUID 70CHNBMLFAFSALMTCUBF k. task
- Cat 6 | Soft Seating & Screens GoCUID 6SBATHXXLUW5G19LMNY [Line 87, Muuto Outline two-seater sofa]
- Cat 6 | Collaborative Tables GoCUID 6CCTVAROLW36XXXJNXX [Line 139, Muuto Around Large Coffee Table]

Medium Meeting Room - Collaborative | Open

DESCRIPTION

Enclosed room for short to mid-term team work or meetings.

PLANNING TIPS

- Locate in a Transitional or Interactive Zone;
- Enclosed room with demountable partitions and 2 sliding or swing door(s);
- Consider sliding door to optimize space;
- Glazed partition (or section thereof) on one wall to allow light penetration (with privacy film).
- Provide appropriate accent lighting (dimmable, etc.)

IT PROFILE

- Power & USB charging
- 1 large monitor
- Wireless presentation tech
- Videoconferencing/ VoIP/LAN drop (optional)

ACCESSIBILITY TIPS

- 1700mm turning diameter
- Outlets and controls 400-1200mm vertical reach
- 1100mm minimum clear aisle width throughout room
- Clear knee space 685mm

OCCUPANTS: 12

VISUAL PRIVACY: Medium-High

ACOUSTIC PRIVACY: Medium (STC 45)

AVERAGE SIZE: 30m2

POSTURE: Formal

Note: Various Sizes Available For Different Configuration

Cat 6 | Meeting & Training Room Tables 6GoCUID MTRXTRELL30L72WYYY [Line 1207, 30x72 Pixel Training Table 4 legs on casters]

Seating SA | Rotary Task Chairs Knoll Remix Task Chair

2



Large Meeting Room - Collaborative | Open

DESCRIPTION

Enclosed room for short to mid-term team work or meetings.

PLANNING TIPS

- Locate in a Transitional or Interactive Zone;
- Enclosed room with demountable partitions and 2 sliding or swing door(s);
- Moveable partition to divide space into smaller rooms;
- Provide tables reconfigurable into various layouts (training, presentations, etc.);
- Include additional guest seating;
- Glazed partition (or section thereof) on one wall to allow light penetration (with privacy film).
- Provide appropriate accent lighting (dimmable, etc.)

IT PROFILE

- Power & USB charging
- 2+ large monitor
- Wireless presentation tech
- Videoconferencing/ VoIP/LAN drop/ Microphone systems

ACCESSIBILITY TIPS

- Assistive listening system
- 1700mm turning diameter
- Outlets and controls 400-1200mm vertical reach
- 1100mm minimum clear aisle width throughout room

OCCUPANTS: 20+

VISUAL PRIVACY: Medium-High

ACOUSTIC PRIVACY: Medium (STC 45)

AVERAGE SIZE: 60m2

POSTURE: Formal

Note: Various Sizes Available For Different Configuration

Cat 6 Meeting Room Tables 6MMTLGREOW60180WYNX [Line 662, Reff Profile Meeting Table, 180x60 Cat 6 | Collaborative Tables 6CLTVAREXLW7<36ONXX [Line 482, Muuto Relate Laptop Table]

 Cat 6 Soft Seating & Screens GoCUID 6SBATHXXLUW5G19LLNN [Line 84, k lounge 3 Seat bench with low back]



Personal Storage Area - Support Space

DESCRIPTION

Individual storage in a centralized area

PLANNING TIPS

- Locate in a Transitional or Interactive Zone:
- Generally 1:1 ratio of lockers to employees is recommended;
- Consider providing a varuety of locker types and sizes for different worker types;
- May include smaller lockers for visitors; ٠
- Provide Coat Closets or a Cloak room in addition to lockers •

IT PROFILE

• na

ACCESSIBILITY TIPS

- High contrast, tactile locker numbers;
- Provide benches or seating with garb bar at end; •
- Low rod in one section of closet •
- Coat hangers to come off rod (not attached) •

OCCUPANTS: NA

VISUAL PRIVACY: Low


ACOUSTIC PRIVACY: Low

Note: Various Sizes Available For Different Configuration

Cat 6 | Filing & Storage GoCUID 3LSL1HXXLM12D18XHXS [Line 356, Knoll Anchor Locker 50H x 12W x 20D]

6

Cat 6 | Filing & Storage 2 GoCUID 3LSL1HXXLM12D20XHXS [Line 358, Knoll Anchor Locker 50H x 12W x 24D]



Cat 6 Soft Seating & Screens GoCUID 6SSOTWXXBUW4XXXQNNN [Line 108, k lounge 3 Seat bench]